



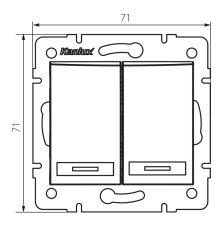
25007 DOMO 01-1010-250 sz

Double One Way Switch

5905339250070









GENERAL DATA:

Colour: champagne

Place of assembly: Recessed mount in the wall

Highlighting: Not applicable

Width [mm]: 71 Height [mm]: 71

Diameter of an installation box: 60

Installation depth: 25

TECHNICAL DATA:

Rated voltage [V]: 250 AC

Material: PC

Material of contacts: CuSn94 Terminal type: Quick-fit coupling

Plastic: PC

Number of levers: 2 Rated current [AX]: 10

IP class: 20

LOGISTIC DATA:

Packaging method: 10

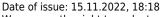
Number of units in the secondary packaging: ${f 10}$

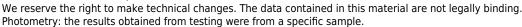
Number of units in the packaging: 120

Net unit weight [g]: 78 Grammage [g]: 91.75

Length of a unit pack [cm]: 10 Width of a unit pack [cm]: 4 Height of a unit pack [cm]: 14

Weight of a cardboard box [kg]: 11.01 Width of a cardboard box [cm]: 25.5 Height of a cardboard box [cm]: 32 Length of a cardboard box [cm]: 44 Volume of a cardboard box [m³]: 0.035904











25007 DOMO 01-1010-250 sz

Double One Way Switch

